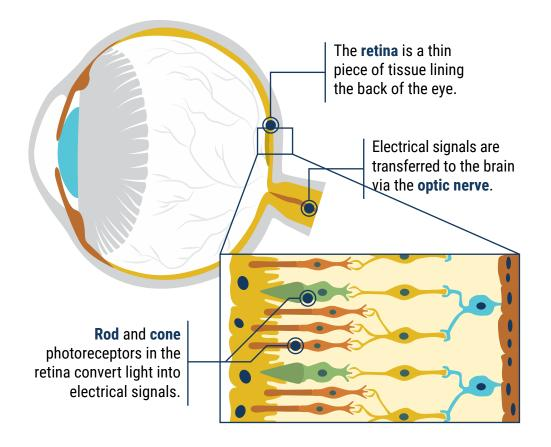
WHAT YOU SHOULD KNOW ABOUT

BARDET-BIEDL SYNDROME

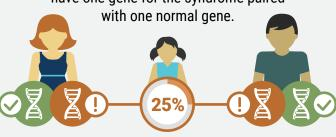
WHAT IS BARDET-BIEDL SYNDROME (BBS)?

Often diagnosed in childhood or adolescence, BBS is an inherited disease causing progressive loss of night and peripheral vision from retinitis pigmentosa (RP).



HOW IS BBS INHERITED?

Bardet-Biedl syndrome is autosomal recessive. That means it is **genetically passed** when both parents have one gene for the syndrome paired



There is a 25% chance of their child inheriting the two BBS genes. 18 BBS causing genes have been identified.



GENETIC TESTING

Genetic testing helps with attaining an accurate diagnosis. It also helps assess the risk of passing the disorder to offspring. A patient with

an accurate diagnosis is in a better position to understand which emerging treatment approaches and clinical trials are most appropriate for them.




People with BBS-related RP experience a gradual decline in their vision, because photoreceptors degenerate.

WHAT TO EXPECT WITH BARDET-BIEDL SYNDROME:

The diagnosis of Bardet-Biedl syndrome is often made at birth or in childhood when problems due to retinitis pigmentosa or other problems related to the syndrome are discovered.

VISION RELATED SYMPTOMS:



Night Blindness



Loss of Peripheral Vision



Central Vision Loss

OTHER RELATED SYMPTOMS:

Symptoms vary from person to person.



Polydactyly

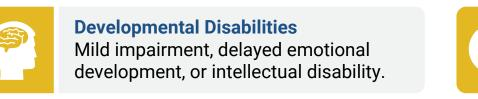
Extra fingers and toes are usually removed in infancy or early childhood.





Obesity

May be present by childhood and is usually limited to the trunk of the body.





Renal (Kidney) Disease

Renal abnormalities can affect the structure and the function of the kidneys.

